





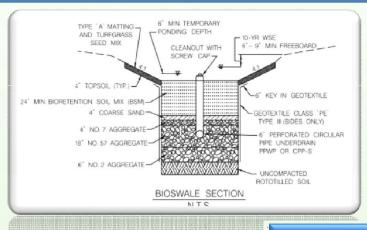








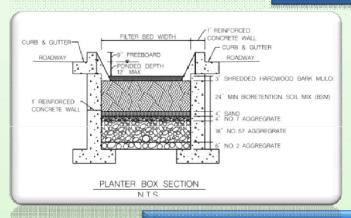
WATER QUALITY – ESD AND PROPRIETARY SWM FACILITIES





tilterra

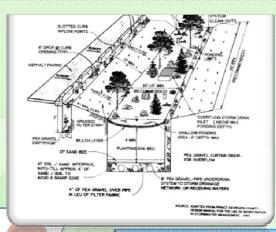
BIO-SWALE







MICRO-BIORETENTION PLANTER





WATER QUALITY INLET



HIGH FLOW MEDIA – PLANTERS



MICRO-BIORETENTION







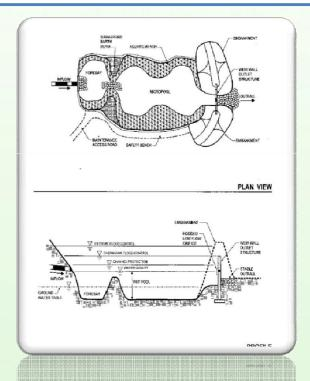








QUANTITY MANAGEMENT







SWM - POND

